

# **Schottky Barrier Power Rectifiers**

Using the Schottky Barrier principle with high temperature operation metal. The properitary barrier technology allows for reliable operation up to  $150^{\circ}$ C junction temperature. Typical application are in switching Mode Power Supplies such as adaptators, Photovoltaic Solar cell protection,freewheeling and polarity protection diodes.

## **Features**

- \*Ultra Low Forward Voltage.
- \*Low Switching noise.
- \*High Current Capacity
- \*Low Power Loss & High efficiency.
- \*150°C Operating Junction Temperature
- \*Low Stored Charge Majority Carrier Conduction.
- $*\, \textbf{Plastic Material used Carries Underwriters Laboratory}$
- Flammability Classification 94V-O \* Mounting Torqure: 5 in-lbs.Max.
- \* ESD: 4KV(Min.) Human-Body Model
- \* In compliance with EU RoHs 2002/95/EC directives



## **MAXIMUM RATINGS**

Characteristic	Symbol	SRM54	Unit
Peak Repetitive Reverse Voltage Working Peak Reverse Voltage DC Blocking Voltage	V <sub>RRM</sub> V <sub>RWM</sub> V <sub>R</sub>	45	V
RMS Reverse Voltage	$V_{R(RMS)}$	31.5	V
Average Rectifier Forward Current	I <sub>F(AV)</sub>	5	Α
Non-Repetitive Peak Surge Current (Surge applied at rate load conditions halfware, single phase, 60Hz)	I <sub>FSM</sub>	30	А
Operating and Storage Junction Temperature Range	$T_J$ , $T_stg$	-65 to +150	$^{\circ}\!\mathbb{C}$

### THERMAL RESISTANCES

Typical Thermal Resistance junction to case( per diode )	R <sub>θ j-c</sub>	6.5	°C/w
--	--------------------	-----	------

### **ELECTRICAL CHARACTERISTICS**

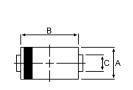
ELECTRICAL CHARACTERISTICS					
Characteristic	Symbol		SRM54		Unit
Maximum Instantaneous Forward Voltage ( per diode )		Min	Тур.	Max.	
( I <sub>F</sub> =0.1 Amp T <sub>C</sub> = 25°C)	VF		0.30		V
( $I_F$ =5.0 Amp $T_C$ = 25 $^{\circ}$ C)	• • • • • • • • • • • • • • • • • • • •		0.48	0.51	v
Maximum Instantaneous Reverse Current					
( Rated DC Voltage, T <sub>C</sub> = 25°C)	I <sub>R</sub>		0.03	0.1	mA
( Rated DC Voltage, T <sub>C</sub> = 125°C)			15		

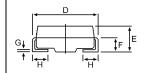
# SCHOTTKY BARRIER RECTIFIERS

5 AMPERES 45 VOLTS



DO-214AA(SMB)



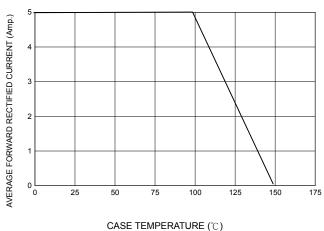


DIM	MILLIMETERS		
DIIVI	MIN	MAX	
Α	3.30	3.90	
В	4.20	4.60	
С	1.80	2.20	
D	5.10	5.60	
Ε	1.90	2.50	
F		1.30	
G		0.22	
Н	0.95	1.35	

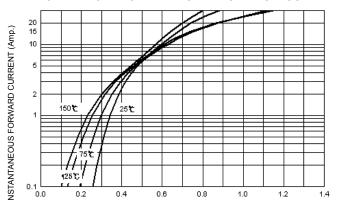
CASE---Transfer molded plastic

POLARITY---Cathode indicated polarity band



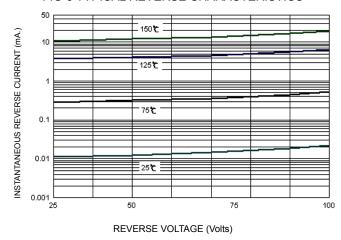


### FIG-2 TYPICAL FORWARD CHARACTERISITICS

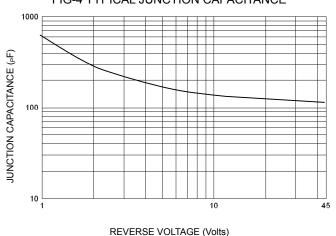


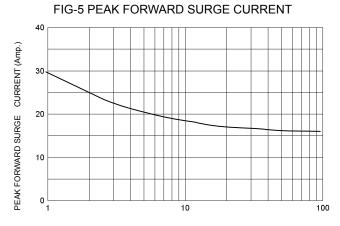
FORWARD VOLTAGE (Volts)

## FIG-3 TYPICAL REVERSE CHARACTERISTICS



## FIG-4 TYPICAL JUNCTION CAPACITANCE





NUMBER OF CYCLES AT 60 Hz



## **Notice**

MOSPEC reserves the rights to make changes of the content herein the document anytime without notification. MOSPEC or anyone on its behalf, assumes no responsibility or liability for any errors or inaccuracies. Please refer to MOSPEC website for the last document.

MOSPEC disclaims any and all liability arising out of the application or use of any product including damages incidentally and consequentially incurred.

Application shown on the herein document are examples of standard use and operation. Customers are responsible for comprehending suitable use in particular applications. MOSPEC makes no representation or warranty that such application will be suitable for the specified use without further testing or modification.

The information contained herein is presented only as a guide for the applications of our products. No responsibility is assumed by MOSPEC for any infringements of patents or other rights of the third parties which may result from its use. No license is granted by implication or otherwise under any patent or patent rights of MOSPEC or others.

These MOSPEC products are intended for usage in general electronic equipment. Please make sure to consult with MOSPEC before you use these MOSPEC products in equipment which require specialized quality and/or reliability, and in equipment which could have major impact to the welfare of human life ( atomic energy control, aeronautics, traffic control, combustion control, safety devices etc.)